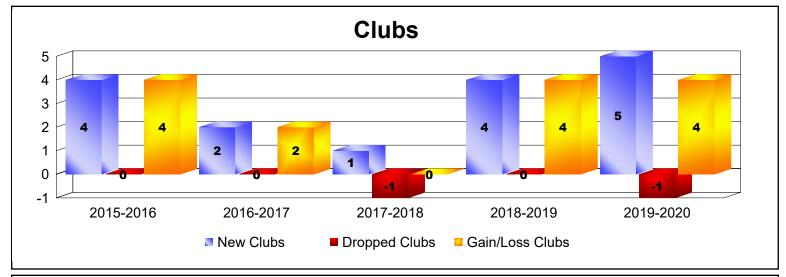
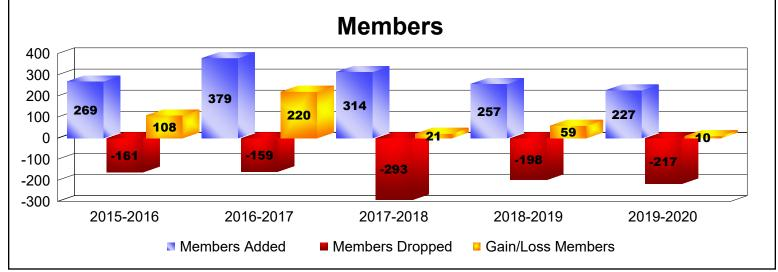
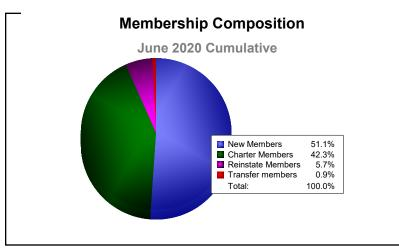
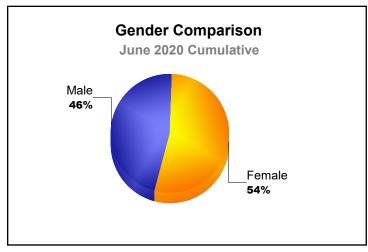
District R 1 As of June 2020 Cumulative

Year	New Clubs	Dropped Clubs	Gain/ Loss Clubs	New Members	Charter Members	Reinstate Members	Transfer Members	Total Member Added	Total Members Dropped	Gain/ Loss Members
2015-2016	4	0	4	161	104	2	2	269	-161	108
2016-2017	2	0	2	304	68	5	2	379	-159	220
2017-2018	1	-1	0	265	43	6	0	314	-293	21
2018-2019	4	0	4	116	129	11	1	257	-198	59
2019-2020	5	-1	4	116	96	13	2	227	-217	10
Average	3	0	3	192	88	7	1	289	-206	84









MBR0065 Page 1 of 1 7/7/2020 3:39:01AM